

Home Search Collections Journals About Contact us My IOPscience

Non-existence of a phase transition for penetrable square wells in one dimension

This article has been downloaded from IOPscience. Please scroll down to see the full text article.

J. Stat. Mech. (2010) P07030

(http://iopscience.iop.org/1742-5468/2010/07/P07030)

View the table of contents for this issue, or go to the journal homepage for more

Download details: IP Address: 146.232.75.208 The article was downloaded on 30/07/2010 at 15:57

Please note that terms and conditions apply.

ournal of Statistical Mechanics: Theory and Experiment

Non-existence of a phase transition for penetrable square wells in one dimension

Riccardo Fantoni

National Institute of Theoretical Physics (NITheP) and Institute of Theoretical Physics, University of Stellenbosch, Stellenbosch 7600, South Africa E-mail: rfantoni27@sun.ac.za

Received 8 June 2010 Accepted 8 July 2010 Published 30 July 2010

Online at stacks.iop.org/JSTAT/2010/P07030 doi:10.1088/1742-5468/2010/07/P07030

Abstract. Penetrable square wells in one dimension were introduced for the first time in Santos *et al* (2008 *Phys. Rev.* E **77** 051206) as a paradigm for ultra-soft colloids. Using the Kastner, Schreiber and Schnetz theorem (Kastner 2008 *Rev. Mod. Phys.* **80** 167) we give strong evidence for the absence of any phase transition for this model. The argument can be generalized to a large class of model fluids and complements van Hove's theorem.

Keywords: rigorous results in statistical mechanics, classical Monte Carlo simulations, classical phase transitions (theory), other numerical approaches

Contents

1.	Introduction	2
2.	The KSS theorem	3
3.	The PSW model	3
4 .	Absence of a phase transition	4
5.	The limit of the normalized determinant	7
6.	Conclusions	12
	Acknowledgments	12
	Appendix. Alternative support to the Szegö result	12
	References	14

1. Introduction

The penetrable square well (PSW) model in one dimension was first introduced in [1] as a good candidate for providing a description of star polymers in regimes of good and moderate solvent under dilute conditions. The issue of Ruelle's thermodynamic stability was analyzed and the region of the phase diagram for a well defined thermodynamic limit of the model was identified. A detailed analysis of its structural and thermodynamical properties was then carried through, for low temperatures [2] and high temperatures [3].

The problem of assessing the existence of phase transitions for this one-dimensional model had never been dealt with in a definitive way. Several attempts to find a gasliquid phase transition were carried through using the Gibbs ensemble Monte Carlo (GEMC) technique [4]–[8] but all gave negative results. Now it is well known that in three dimensions the square well (SW) model admits for a particular choice of the well parameters a gas–liquid transition [9]. As van Hove's theorem shows [10, 12, 13, 11], this disappears in one dimension. Nonetheless the PSW model in one dimension, being a non-nearest neighbor fluid, is not analytically solvable and since we have no hard core, van Hove's theorem no longer holds. It is then interesting to answer the question of whether a phase transition is possible for it. We should also mention that we also used the GEMC technique to probe for the transition in the three-dimensional PSW and we generally found that for a given well width there is a penetrability threshold above which the gas–liquid transition disappears.

In the present work we use the Kastner, Schreiber and Schnetz (KSS) theorem [14, 15] to give strong analytic evidence for the absence of any phase transition for this fluid model.

The argument hinges on a theorem of Szegö [16] on Toeplitz matrices and can be applied to a large class of one-dimensional fluid models and complement van Hove's theorem.

The paper is organized as follows. In section 2 we state the KSS theorem for the exclusion of phase transitions, in section 3 we describe the PSW model, in section 4 we

show numerically that the PSW model satisfies the KSS theorem, in section 5 we show analytically that the PSW model satisfies the KSS theorem, and the concluding remarks are presented in section 6.

2. The KSS theorem

The Kastner, Schreiber and Schnetz (KSS) theorem [14, 15] states the following.

Theorem. KSS: Let $V_N : \Gamma_N \subseteq \mathbb{R}^N \to \mathbb{R}$ be a smooth potential; an analytic mapping from the configuration space Γ_N onto the reals. Let us indicate with $\mathcal{H}^N(\mathbf{q})$ the Hessian of the potential, and indicate with \mathbf{q}_c the critical points (or saddle points) of $V_N(\mathbf{q})$ (i.e. $\nabla_{\mathbf{q}}V_N|_{\mathbf{q}=\mathbf{q}_c} = 0$), with $k(\mathbf{q}_c)$ their index (the number of negative eigenvalues of $\mathcal{H}^N(\mathbf{q}_c)$). Assume that the potential is a Morse function (i.e. the determinant of the Hessian calculated on all its critical points is non-zero). Whenever Γ_N is non-compact, assume V_N to be 'confining', i.e. $\lim_{\lambda\to\infty} V_N(\lambda \mathbf{q}) = \infty, \forall 0 \neq \mathbf{q} \in \Gamma_N$. Consider the Jacobian densities

$$j_l(v) = \lim_{N \to \infty} \frac{1}{N} \ln \left[\frac{\sum_{\mathbf{q}_c \in Q_l([v, v+\epsilon])} J(\mathbf{q}_c)}{\sum_{\mathbf{q}_c \in Q_l([v, v+\epsilon])} 1} \right],\tag{1}$$

where

$$J(\mathbf{q}_{c}) = \left| \det \frac{\mathcal{H}^{N}(\mathbf{q}_{c})}{2} \right|^{-1/2},$$
(2)

and

$$Q_l(v) = \left\{ \mathbf{q}_c | [V_N(\mathbf{q}_c)/N = v] \land [k(\mathbf{q}_c) = l(\text{mod}4)] \right\}.$$
(3)

Then a phase transition in the thermodynamic limit is excluded at any potential energy in the interval $(\bar{v} - \epsilon, \bar{v} + \epsilon)$ if: (i) the total number of critical points is limited by $\exp(CN)$, with C a positive constant; (ii) for all sufficiently small ϵ the Jacobian densities are $j_l(\bar{v}) < +\infty$ for l = 0, 1, 2, 3.

Generally the number of critical points of the potential grows exponentially with the number of degrees of freedom of the system. The fact that the total number of critical points is limited by an exponential is thought to be generically valid [17]. We then assume that for Morse potentials the first hypothesis of the theorem is satisfied. So the key hypothesis of the theorem is the second one, which can be reformulated as follows: for all sequences of critical points \mathbf{q}_c such that $\lim_{N\to\infty} V_N(\mathbf{q}_c)/N = \bar{v}$, we have

$$\lim_{N \to \infty} |\det \mathcal{H}^N(\mathbf{q}_c)|^{\frac{1}{N}} \neq 0.$$
(4)

3. The PSW model

The pair potential of the PSW model can be found as the $l \to \infty$ limit of the following continuous potential:

$$\phi_l(r) = a[b - \tanh(l(r-1))] + c[\tanh(l(r-\lambda)) + 1], \tag{5}$$



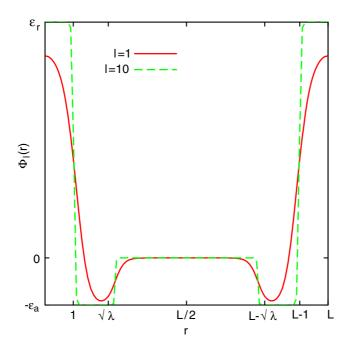


Figure 1. The potential $\Phi_l(|x|)$ for $L \gg 1$. In the plot we used $\epsilon_r = 5, \epsilon_a = 1, \Delta = 4$, and L = 10, at two values of the smoothing parameter l.

where $a = (\epsilon_r + \epsilon_a)/2$, $b = (\epsilon_r - \epsilon_a)/(\epsilon_r + \epsilon_a)$, $c = \epsilon_a/2$, with ϵ_r a positive constant which represents the degree of penetrability of the particles, ϵ_a a positive constant representing the depth of the attractive well, and $\lambda = 1 + \Delta$, with Δ the width of the attractive square well. The penetrable spheres (PS) in one dimension are obtained as the $\Delta \to 0$ limit of the PSW model. In the limit of $\epsilon_r \to \infty$ the PSW reduces to the SW model.

The PSW model is Ruelle stable for $\epsilon_r/\epsilon_a > 2(n+1)$ with $n \leq \Delta < n+1$ [1,3]. Let us consider a pair potential of the following form:

$$\Phi_l(r) = \phi_l \left(2 \left(\frac{L}{2\pi} \right)^2 \left[1 - \cos\left(2\pi \frac{r}{L}\right) \right] \right).$$
(6)

Note that this pair potential is periodic of period L and flat at the origin, $\Phi'_l(0) = 0$. Moreover in the large L limit $\Phi_l(r) \approx \phi_l(r^2)$. In figure 1 we show this potential for different choices of the smoothing parameter l.

4. Absence of a phase transition

In this section we will apply the KSS theorem to give numerical evidence that there is no phase transition for the PSW model introduced above.

The total potential energy is

$$V_N(\mathbf{q}) = \frac{1}{2} \sum_{i,j=1}^N \Phi_l(|x_i - x_j|),$$
(7)

where $\mathbf{q} = (x_1, x_2, \dots, x_N)$. If $\lim_{N \to \infty} V_N(\mathbf{q})/N = v$ one finds $\epsilon_r/2 - \epsilon_a \leq v < +\infty$.

The saddle points $\mathbf{q}_s = (x_1^s, x_2^s, \dots, x_N^s)$ for the total potential energy $(\nabla_{\mathbf{q}} V_N = 0)$, can be various. We will only consider a critical point of the following kind: equally spaced points at fixed density $\rho = N/L$,

$$x_i^{\rho} = i/\rho, \qquad i = 0, 1, 2, \dots, N-1.$$
 (8)

Here we can reach

$$\lim_{N \to \infty} V_N(\mathbf{q}_\rho)/N = v_\rho,\tag{9}$$

where for large N and up to an additive constant $-\phi_l(0)/2$ we have

$$v_{\rho} \approx \sum_{i=0}^{N-1} \phi_l \left(2 \left(\frac{L}{2\pi} \right)^2 \left[1 - \cos \left(\frac{2\pi i}{N} \right) \right] \right). \tag{10}$$

If $\rho \gg 1$, in the large N limit we can approximate the sum by an integral such that

$$v_{\rho} \approx \frac{N}{2\pi} \int_{0}^{2\pi} \phi_l \left(2 \left(\frac{L}{2\pi} \right)^2 (1 - \cos \alpha) \right) d\alpha$$
$$= \frac{N}{\pi} \int_{0}^{2} \frac{\phi_l \left(2 \left(L/2\pi \right)^2 x \right)}{\sqrt{1 - (1 - x)^2}} dx, \tag{11}$$

keeping in mind that $L = N/\rho$ and N is large we find in the $l \to \infty$ limit

$$v_{\rho} \approx \frac{N}{\pi} \left\{ \epsilon_{\rm r} [-\arcsin(1-z)]_0^{1/[2(L/2\pi)^2]} - \epsilon_{\rm a} [-\arcsin(1-z)]_{1/[2(L/2\pi)^2]}^{\lambda/[2(L/2\pi)^2]} \right\} \\ \approx 2\rho [\epsilon_{\rm r} - \epsilon_{\rm a}(\sqrt{\lambda} - 1)] = v_{\rho}^0,$$
(12)

where we used for small z, $\arcsin(1-z) = \pi/2 - \sqrt{2z} + O[z^{3/2}]$.

For small ρ in the $l \to \infty$ limit you get

$$v_{\rho} = \epsilon_{\rm r}/2, \qquad \rho < 1/\sqrt{\lambda}$$
 (13)

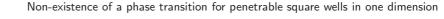
$$v_{\rho} = \epsilon_{\rm r}/2 - \epsilon_{\rm a}, \qquad 1/\sqrt{\lambda} < \rho < 1.$$
 (14)

For intermediate values of the density you will get a stepwise function of the density. A graph of v_{ρ} is shown in figure 2.

Other stationary points would be the ones obtained by dividing the interval L into $p = N/\alpha$ ($\alpha > 1$) equal pieces and placing α particles at each of the points $x_i^{N,p} = iL/p$, $i = 0, \ldots, p-1$. By doing so we can reach $\lim_{N\to\infty} V_N(\mathbf{q}_{N,p})/N = v_{N,p}$ where up to an additive constant $-\phi_l(0)/2$ we have

$$v_{N,p} \approx \left(\frac{N}{p}\right) \sum_{i=0}^{p-1} \phi_l \left(2\left(\frac{L}{2\pi}\right)^2 \left[1 - \cos\left(\frac{2\pi i}{p}\right)\right]\right).$$
(15)

We then immediately see that for $\rho \gg \alpha$, $\lim_{N\to\infty} v_{N,p} = v_{\rho}^0$ but for small ρ , $v_{N,p} > v_{\rho}$.



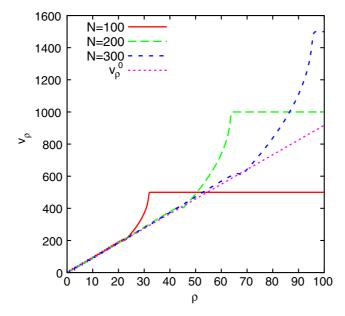


Figure 2. The behavior of v_{ρ} as a function of the density ρ for N = 100, 200, and 300 when $\epsilon_{\rm r} = 5$, $\epsilon_{\rm a} = 1$, and $\lambda = 2$ with l = 100. Also the theoretical prediction v_{ρ}^0 at large densities (equation (12)) is shown. Notice that at fixed N, v_{ρ} will saturate to $\approx N \epsilon_{\rm r}$ for $4(L/2\pi)^2 < 1$ or $\rho > N/\pi$.

The Hessian $\mathcal{H}_{i,j}^N(\mathbf{q}) = \partial^2 V_N(\mathbf{q}) / \partial x_i \partial x_j$ calculated on the saddle points of the first kind can be written as

$$\mathcal{H}_{i,j}^{N}(\mathbf{q}_{\rho}) = -\Phi_{l}^{\prime\prime}(r_{ij}), \qquad i \neq j, \tag{16}$$

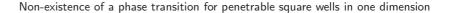
$$\mathcal{H}_{i,i}^{N}(\mathbf{q}_{\rho}) = \sum_{j\neq i}^{N} \Phi_{l}^{\prime\prime}(r_{ij}), \tag{17}$$

where $\Phi_l''(r)$ is the second derivative of $\Phi_l(r)$ and $r_{ij} = |i - j|/\rho$.

So the Hessian calculated at the saddle point is a circulant symmetric matrix with one zero eigenvalue due to the fact that we have translational symmetry $x_i^{\rho} = x_i^{\rho} \pm n/\rho$ for any *i* and any integer *n*. In order to break the symmetry we need to fix one point, for example the one at x_N^{ρ} . So the Hessian becomes a $(N-1) \times (N-1)$ symmetric Toeplitz matrix (no longer circulant) which we call $\overline{\mathcal{H}}^{(N-1)}(\mathbf{q}_{\rho})$.

In figure 3 we have calculated the $|\det \bar{\mathcal{H}}^N(\mathbf{q}_{\rho})|^{1/N}$ as a function of N at $\rho = N/L$ fixed for $\epsilon_a = 1, \epsilon_r = 5, \Delta = 1$, and l = 10. One can see that the normalized determinant of the Hessian does not go to zero in the large N limit. So the Kastner, Schreiber and Schnetz (KSS) criteria [14, 15] are not satisfied and the possibility of a phase transition is excluded. The same holds for the PS model.

In figure 4 we show the dependence of $|\det \bar{\mathcal{H}}^N(\mathbf{q}_{\rho})|^{1/N}$ on density for different choices of N.



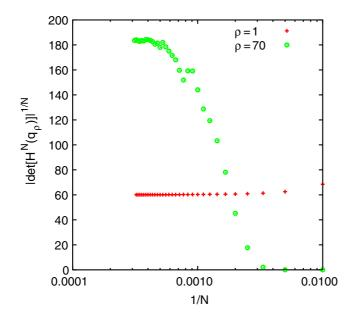


Figure 3. The behavior of $|\det \overline{\mathcal{H}}^N(\mathbf{q}_{\rho})|^{1/N}$ as a function of N at two different densities. Here we chose $\epsilon_{\mathbf{a}} = 1, \epsilon_{\mathbf{r}} = 5, \Delta = 1$, and l = 10.

Proved to be a system where there is a phase transition is the self-gravitating ring (SGR) [18] where $\phi_{\text{SGR}}(r) = -1/\sqrt{r + 2(L/2\pi)^2 \epsilon}$.¹ In this case one finds $v_{\rho}^0 = -\rho 2\sqrt{2/\epsilon}\mathcal{A}(2/\epsilon)$, with $\mathcal{A}(x) = \int_0^{\pi/2} d\theta (1 + x \sin^2 \theta)^{-1/2}$. They use the Hadamard upper bound to the absolute value of a determinant to prove that it is indeed the case that $\lim_{N\to\infty} |\det \bar{\mathcal{H}}^N(\mathbf{q}_{\rho})|^{1/N} = 0$. In figure 5 we show this numerically for a particular choice of the parameters. Actually this result could be expected from what will be proven in the next section, as in the large N limit for any finite ϵ , $\phi_{\text{SGR}} = o(1/N)$ and $|\det \bar{\mathcal{H}}^N(\mathbf{q}_{\rho})|^{1/N} = o(1/N)$. This is a confirmation that the KSS theorem is not violated.

5. The limit of the normalized determinant

In this section we will give analytical evidence that there cannot be a phase transition for the PSW model.

We need to apply to our case Szegö's theorem [16] for sequences of Toeplitz matrices which deals with the behavior of the eigenvalues as the order of the matrix goes to infinity. In particular we will be using the following proposition.

Proposition. Let $T_n = \{t_{kj}^n | k, j = 0, 1, 2, ..., n-1\}$ be a sequence of Toeplitz matrices with $t_{kj}^n = t_{k-j}^n$ such that $T = \lim_{n \to \infty} T_n$ and $t_k = \lim_{n \to \infty} t_k^n$ for k = 0, 1, 2... Let us introduce

$$f(x) = \sum_{k=-\infty}^{\infty} t_k e^{ikx}, \qquad x \in [0, 2\pi].$$
 (18)

¹ With this choice the pair potential Φ_{SGR} would be $2\pi\rho$ times the pair potential in the paper of Nardini and Casetti [18].

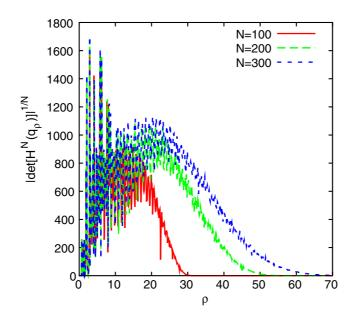


Figure 4. The behavior of $|\det \overline{\mathcal{H}}^N(\mathbf{q}_{\rho})|^{1/N}$ as a function of ρ for various N. Here we chose $\epsilon_a = 1, \epsilon_r = 5, \Delta = 1$, and l = 10. Notice that for $\rho \leq 1/\sqrt{\lambda}$ then $\mathcal{H}^N(\mathbf{q}_{\rho}) \approx 0$ and also the normalized determinant is very small, while the approach to zero at large densities is an artifact of the finite sizes of the systems considered.

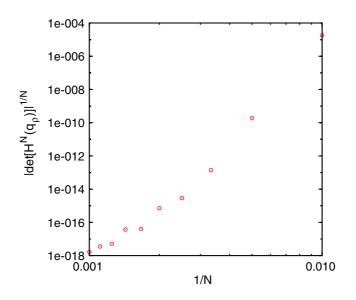


Figure 5. The behavior of $|\det \overline{\mathcal{H}}^N(\mathbf{q}_{\rho})|^{1/N}$ as a function of N for fixed $\rho = 1$ in a bilogarithmic plot. Here we chose $\epsilon = 0.1$.

Then there exists a sequence of Toeplitz matrices $\tilde{T}_n = \{\tilde{t}_{kj} | k, j = 0, 1, 2, ..., n-1\}$ with $\tilde{t}_{kj} = \tilde{t}_{k-j}$ and

$$\tilde{t}_k = \frac{1}{2\pi} \int_0^{2\pi} f(x) e^{-ikx} \, dx,$$
(19)

such that

$$\lim_{n \to \infty} |\det T_n|^{1/n} = \lim_{n \to \infty} |\det \tilde{T}_n|^{1/n} = \exp\left(\frac{1}{2\pi} \int_0^{2\pi} \ln|f(x)| \,\mathrm{d}x\right),\tag{20}$$

as long as the integral of $\ln |f(x)|$ exists and is finite.

If the Toeplitz matrix is Hermitian then $t_{-k} = t_k^*$ and f is real valued. If moreover

the Toeplitz matrix is symmetric then $t_{-k} = t_k$ and additionally $f(x) = f(2\pi - x)$. By choosing $T_N = \overline{\mathcal{H}}^N(\mathbf{q}_\rho)$ and defining $t_{i-j}^N = \mathcal{H}_{i,j}^N(\mathbf{q}_\rho)$ we have in the $N \to \infty$ limit, with $L = N/\rho$ (ρ constant), $t_k = \lim_{N \to \infty} t_k^N$ and

$$f(x) = \lim_{\substack{N \to \infty \\ N \text{ odd}}} \left(2 \sum_{k=1}^{(N-1)/2} t_k^N \cos(kx) + t_0^N \right)$$

$$=2\sum_{k=1}^{\infty} t_k \cos(kx) + t_0,$$
(21)

$$t_k^N = -\Phi_l''(k/\rho), \qquad k = 1, 2, \dots, (N-1)/2,$$
(22)

$$t_0^N = -2\sum_{k=1}^{(N-1)/2} t_k^N,$$
(23)

So f(0) = 0. Notice that in this case the sequence of matrices $\overline{\mathcal{H}}^N(\mathbf{q}_{\rho})$ does not coincide with the sequence used in the proposition; only the limiting matrix for large N coincides. But since Szegö's theorem states that the limit of the normalized determinant exists it should be independent from the sequence chosen. Additional support for the proposition is presented in the appendix.

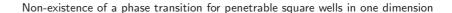
Now in order to prove the absence of a phase transition we need to prove that $\int_0^{2\pi} \ln |f(x)| \, dx$ does not diverge to minus infinity. That is, we must control the way f passes through zero. In particular we do not want to have that if x_0 is a zero of f then

$$|f(x)| \sim e^{-1/|x-x_0|^{\alpha}}, \qquad x \sim x_0,$$
(24)

with $\alpha \geq 1$, which is faster than any finite power of $(x - x_0)$. Now for PSW we can write $\Phi_l(r) = \Phi_l^{\text{core}}(r) + \Phi_l^{\text{tail}}(r)$. Choose $\Phi_l^{\text{tail}}(r) = \alpha \exp(-2lr^2)$ with $\alpha = (\epsilon_a + \epsilon_r)e^{2l} - \epsilon_a e^{2\lambda l}$. It is then always possible to redefine the starting potential $\Phi_l(r)$ in such a way that $\Phi_l^{\text{core}}(r)$ exactly vanishes for $r \ge r_{\text{cut}} > \sqrt{\lambda}$ keeping all the derivatives at $r = r_{\text{cut}}$ continuous². Now in equation (21) for f^{core} only a *finite* number of k contribute to the series, namely the ones for $1 \leq k < \rho r_{\rm cut}$. So $f^{\rm core}$ will be well behaved on its zeros. For the tail we get $f^{\text{tail}}(x) = -\alpha \sqrt{\pi/2l} x^2 \exp(-x^2/8l)$. So we will never have |f(x)| going through a zero (note that the zeros of f increase in number as ρ increases) with the asymptotically fast behavior of equation (24). This proves the absence of any phase transition for the PSW (or PS) models.

Note that the argument continues to hold for example for the Gaussian core model (GCM) [19] defined by $\phi_{\text{GCM}}(r) = \epsilon \exp[-(r/\sigma)^2]$. In this case by choosing $\phi(r) = \exp(-r)$

 $^{^{2}}$ Note that since the potential energy must be a Morse function (on the hypotheses of the KSS theorem), we cannot take the tail potential $\Phi_l^{\text{tail}}(r)$ such that it exactly vanishes for $r > r_{\text{cut}}$. On the other hand the Gaussian decay of $\Phi_l(r)$ for large r is sufficient to guarantee the power law behavior of f on its zeros.



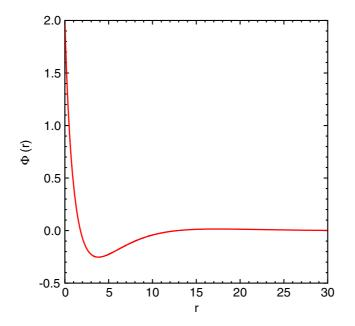
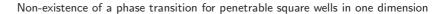


Figure 6. The pair potential $\Phi(r) = 2[\sqrt{-ir}K_1(2\sqrt{-ir}) + \sqrt{ir}K_1(2\sqrt{ir})]$ of the counterexample given in the text. We have $\Phi(0) = 2$ and $\Phi(r) \propto \sin\sqrt{2r}\exp(-\sqrt{2r})$ at large r.

we get in the large L limit $\Phi(r) = \exp(-r^2)$ and the Fourier transform of $\Phi''(r)$ is $-\sqrt{\pi}x^2 \exp(-x^2/4)$ which poses no problems for the zero of f(x) at x = 0 (note that in this case f(x) is always positive for x > 0).

The argument breaks down if for example $f(x) = -\exp(-1/|x|)$. In this case the pair potential will be given by $\Phi(r) \sim -\int_{-\infty}^{\infty} \exp(ixr)f(x)/x^2 dx$, and one finds $\Phi(r) \sim 2[\sqrt{-ir}K_1(2\sqrt{-ir})+\sqrt{ir}K_1(2\sqrt{ir})]$, where K_n is the modified Bessel function of the second kind. See figure 6 for a plot. Also the relevant feature in the pair potential, which gives the breakdown of the argument for the absence of a phase transition, is the large rbehavior. Notice that in this case we found numerically that the normalized determinant tends to a finite value for large N, in accord with the fact that when the hypotheses of the proposition are not satisfied equation (20) loses its meaning. Considering the normalized determinant for the rescaled potential $\Phi(r)/h(N)$, with $h(N) \to +\infty$ as $N \to \infty$, we saw that it does indeed tend to zero, indicating the presence of a phase transition.

We simulated this model fluid and did indeed find that it undergoes a gas-liquid phase transition. The coexisting binodal curve is shown in figure 7 and in table 1 we collect various properties of the two phases. We used GEMC in which two systems can exchange both volume and particles (the total volume V and the total number of particles N are fixed) in such a way as to have the same pressures and chemical potentials. We constructed the binodal for N = 50 particles. In the simulation we had 2N random particle displacements (with a magnitude of $0.5\sigma_i$, where σ_i is the dimension of the simulation box of system i), N/10 volume changes (with a random change of magnitude 0.1 in $\ln[V_1/(V - V_1)]$, where V_1 is the volume of one of the two systems), and N particle swap moves. We observed that in order to obtain the binodals at different system sizes we had to assume a scaling of the following kind: $\beta N^{\alpha} = \beta_{50} 50^{\alpha} = \text{constant}$, indicating that the



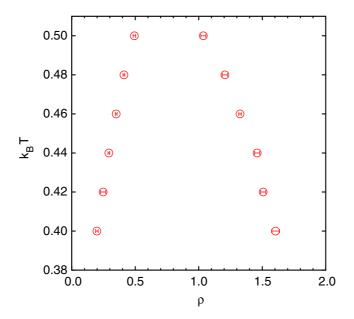


Figure 7. The gas-liquid coexistence line in the temperature-density plane, obtained with the GEMC for N = 50 particles³ interacting with the pair potential of figure 6.

Table 1. Gas-liquid coexistence data (T, ρ_i, u_i, μ_i) are respectively the temperature, the density, the internal energy per particle, and the chemical potential of the vapor i = v or liquid i = l phase. $\beta = 1/k_{\rm B}T$ and Λ is the de Broglie thermal wavelength) from GEMC for N = 50 particles (see footnote 3).

$k_{\rm B}T$	$ ho_v$	$ ho_l$	u_v	u_l	$-(3\ln\Lambda)/\beta+\mu_v$	$-(3\ln\Lambda)/\beta{+}\mu_l$
0.40	0.20 ± 0.01	1.61 ± 0.03	-0.224 ± 0.009	-0.907 ± 0.007	-0.97 ± 0.01	-0.97 ± 0.01
0.42	0.25 ± 0.02	1.51 ± 0.02	-0.26 ± 0.01	-0.873 ± 0.008	-0.95 ± 0.01	-0.943 ± 0.008
0.44	0.292 ± 0.007	1.46 ± 0.02	-0.290 ± 0.007	-0.854 ± 0.004	-0.938 ± 0.004	-0.921 ± 0.006
0.46	0.350 ± 0.007	1.32 ± 0.01	-0.340 ± 0.004	-0.815 ± 0.006	-0.90 ± 0.01	-0.89 ± 0.02
0.48	0.411 ± 0.007	1.21 ± 0.02	-0.370 ± 0.003	-0.77 ± 0.01	-0.886 ± 0.003	-0.86 ± 0.01
0.50	0.49 ± 0.01	1.04 ± 0.02	-0.420 ± 0.006	-0.71 ± 0.01	-0.87 ± 0.01	-0.862 ± 0.006

model is not Ruelle stable (as may be expected since it has a bounded core and a large attractive region), and $\rho N = \rho_{50}50 = \text{constant}$, where β_{50} and ρ_{50} are the coexistence data shown in figure 7 and table 1. For $50 \leq N \leq 100$ we found $\alpha \approx 1/2$, for $N \approx 200$ then $\alpha \approx 2/3$, and for $N \approx 300$ then $\alpha \approx 3/4$.

We then added an hard core to the potential

$$\Phi(r) = \begin{cases} \epsilon & r < 1\\ 2[\sqrt{-\mathrm{i}r}K_1(2\sqrt{-\mathrm{i}r}) + \sqrt{\mathrm{i}r}K_1(2\sqrt{\mathrm{i}r})] & r \ge 1, \end{cases}$$
(25)

³ The Monte Carlo simulations where carried out at the Center for High Performance Computing (CHPC), CSIR Campus, 15 Lower Hope St, Rosebank, Cape Town, South Africa. Manufacturer: IBM e1350 Cluster, CPU: AMD Opteron, CPU clock: 2.6 GHz, CPU cores: 2048, memory: 16GB, peak performance: 3.3 Tflops, storage: 94 TB (multicluster), launch date: 2007.

with ϵ a positive large number, and we saw, through GEMC, that the corresponding fluid still admitted a gas-liquid phase transition (without N scaling of the densities $\rho < 1$) in accord with the expectation that it is the large r tails of the potential that make this model singular from the point of view of our argument.

For fluids with a pair potential Φ given by a hard core and a $-1/r^{\alpha}$ tail we can take $\Phi''(r) = 0$ for r < 1 and $\Phi''(r) = -\alpha(\alpha - 1)/r^{\alpha-2}$ for r > 1, and the resulting f function (the Fourier transform of $-\Phi''$) is such that $\ln |f(x)|$ has non-integrable zeros. So this class of models does not fall under the hypotheses of the proposition. And it is well known that when $1 < \alpha < 2$ the corresponding fluid admits a phase transition [12].

6. Conclusions

Using the KSS theorem and a limit theorem of Szegö on Toeplitz matrices we were able to give strong evidence for the exclusion of phase transitions in the phase diagram of the PSW (or PS) fluid. The argument makes use of the fact that the smoothed pair potential amongst the particles has an r cutoff. Even if we just consider two classes of stationary points, i.e. the equally spaced points and equally spaced clusters, we believe that our argument gives strong indications of the absence of a phase transition.

Our argument applies equally well to model fluids with large r tails in the pair potential decaying in such a way that the condition of equation (24) does not hold. For example it applies to the Gaussian core model. We believe this to be a rather large class of fluid models.

We give an example of a model fluid which violates the condition of equation (24) and find through GEMC simulations that it does indeed have a gas-liquid phase transition.

Our argument does not require the fluid to be a nearest neighbor one, for which it is well known that the equation of state can be calculated analytically [20]–[22]. We think that our argument can be a good candidate for complementing the well known van Hove theorem for such systems, violating the hypotheses of the hard core impenetrability of the particles and of the compactness of the support of the tails.

Acknowledgments

We would like to thank Professor Michael Kastner for his careful guidance in the development of the work. Many thanks to Dr Izak Snyman and Professor Robert M Gray for helpful discussions regarding the Toeplitz matrices and Dr Lapo Casetti for proofreading the manuscript before publication.

Appendix. Alternative support to the Szegö result

Our original matrix $\mathcal{H}^{N}(\mathbf{q}_{\rho})$ is a circulant matrix

$$\mathcal{H}^{N}(\mathbf{q}_{\rho}) = \begin{pmatrix} h_{0}^{N} & h_{1}^{N} & h_{2}^{N} & h_{3}^{N} & \cdots & h_{N-1}^{N} \\ h_{N-1}^{N} & h_{0}^{N} & h_{1}^{N} & h_{2}^{N} & \cdots & h_{N-2}^{N} \\ h_{N-2}^{N} & h_{N-1}^{N} & h_{0}^{N} & h_{1} & \cdots & h_{N-3}^{N} \\ \vdots & & \ddots & \vdots \\ h_{1}^{N} & h_{2}^{N} & h_{3}^{N} & h_{4}^{N} & \cdots & h_{0}^{N} \end{pmatrix}.$$
(A.1)

We have checked numerically that the determinant of $\mathcal{H}^{N}(\mathbf{q}_{\rho})$ with one row and one column removed converges in the large N limit to the product of the non-zero eigenvalues of the matrix $\mathcal{H}^N(\mathbf{q}_{\rho})$.⁴

Let us assume that N = 2n + 1 is odd. Then our matrix has the following additional structure:

$$h_{i}^{N} = \tilde{h}_{i}^{N}, \quad i = 1, \dots, n$$

$$h_{n+i}^{N} = \tilde{h}_{n-(i-1)}^{N}, \quad i = 1, \dots, n.$$
(A.2)

The eigenvalues of H^N will be given by [23]

$$\psi_m = \sum_{k=0}^{N-1} h_k^N e^{-(2\pi/N)imk}, \qquad m = 0, 1, \dots, N-1$$
(A.3)

with the additional constraint (see equations (16) and (17)) that

$$\psi_0 = \sum_{k=0}^{N-1} h_k^N = 0. \tag{A.4}$$

The eigenvalues can be rewritten as follows:

$$\psi_m = \tilde{h}_0^N + \sum_{k=1}^n \tilde{h}_k^N e^{-(2\pi/N)imk} + \sum_{k=1}^n \tilde{h}_{n-(k-1)}^N e^{-(2\pi/N)im(n+k)}.$$
 (A.5)

Introducing the summation index j = n - k + 1 in the last sum we then obtain

$$\psi_m = \tilde{h}_0^N + \sum_{k=1}^n \tilde{h}_k^N e^{-(2\pi/N)imk} + \sum_{j=n}^1 \tilde{h}_j^N e^{+(2\pi/N)imj}$$
$$= \sum_{k=-n}^n t_k^N e^{-(2\pi/N)imk},$$
(A.6)

with n = (N-1)/2 and $t_k^N = t_{-k}^N = \tilde{h}_k^N$ for k = 1, 2, ..., n. We take the logarithm of the absolute value of the product of the non-zero eigenvalues to find

$$\mathcal{P} = \frac{1}{N} \ln \left| \prod_{m=1}^{N} \psi_m \right| = \frac{1}{N} \sum_{m=1}^{N} \ln |\psi_m|.$$
(A.7)

Now in the large N limit we have $t_k = \lim_{N \to \infty} t_k^N$ for $k = 0, 1, 2, \ldots$ and

$$\psi_m \sim \sum_{k=-\infty}^{\infty} t_k \mathrm{e}^{-(2\pi/N)\mathrm{i}mk} \sim f\left((2\pi/N)m\right),\tag{A.8}$$

$$\mathcal{P} \sim \frac{1}{N} \sum_{m=1}^{N} \ln \left| f\left(\frac{2\pi}{N}m\right) \right| \sim \frac{1}{2\pi} \int_{0}^{2\pi} \ln |f(x)| \,\mathrm{d}x,\tag{A.9}$$

where in the last part we have transformed the sum into an integral.

⁴ We have checked numerically that this property continues to hold as long as the circulant matrix is a symmetric one.

References

- [1] Santos A, Fantoni R and Giacometti A, 2008 Phys. Rev. E 77 051206
- [2] Fantoni R, Giacometti A, Malijevský A and Santos A, 2009 J. Chem. Phys. 131 124106
- [3] Fantoni R, Giacometti A, Malijevský A and Santos A, 2010 J. Chem. Phys. 133 024101
- [4] Frenkel D and Smit B, 1996 Understanding Molecular Simulation (San Diego, CA: Academic)
- [5] Panagiotopoulos A Z, 1987 Mol. Phys. 61 813
- [6] Panagiotopoulos A Z, Quirke N, Stapleton M and Tildesley D J, 1988 Mol. Phys. 63 527
- [7] Smit B, De Smedt Ph and Frenkel D, 1989 Mol. Phys. 68 931
- [8] Smit B and Frenkel D, 1989 Mol. Phys. 68 951
- [9] Liu H, Garde S and Kumar S, 2005 J. Chem. Phys. 123 174505
- [10] van Hove L, 1950 Physica 16 137
- [11] Cuesta J A and Sánchez A, 2004 J. Stat. Phys. 115 869
- [12] Hemmer P C and Stell G, 1970 Phys. Rev. Lett. 24 1284
- [13] Kincaid J M, Stell G and Hall C K, 1976 J. Chem. Phys. 65 2161
- [14] Kastner M and Schnetz O, 2008 Phys. Rev. Lett. 100 160601
- [15] Kastner M, 2008 Rev. Mod. Phys. 80 167
- [16] Grenander U and Szegö G, 1958 Toeplitz forms and their Applications (Berkeley: University of California Press) p 65
- [17] Wales D J, 2004 Energy Landscapes (Cambridge: Cambridge University Press)
- [18] Nardini C and Casetti L, 2009 Phys. Rev. E 80 060103
- [19] Flory P J and Krigbaum W R, 1950 J. Chem. Phys. 18 1086
- [20] Salsburg Z W, Zwanzig R W and Kirkwood J G, 1953 J. Chem. Phys. 21 1098
- [21] Corti D S and Debenedetti P G, 1998 Phys. Rev. E 57 4211
- [22] Heying M and Corti D S, 2004 Fluid Phase Equilib. 220 85
- [23] Davis P, 1979 Circulant Matrices (New York: Wiley)